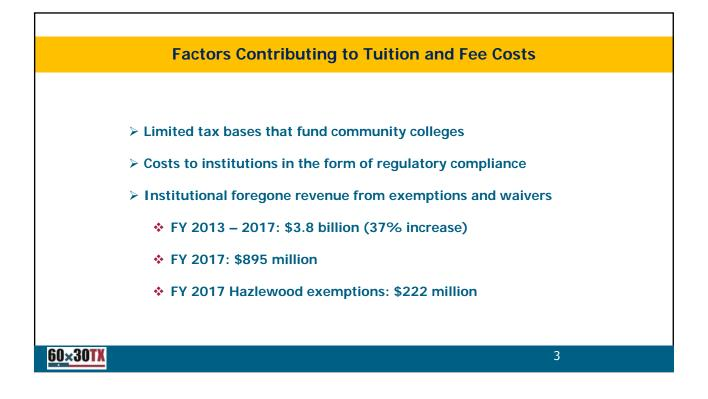
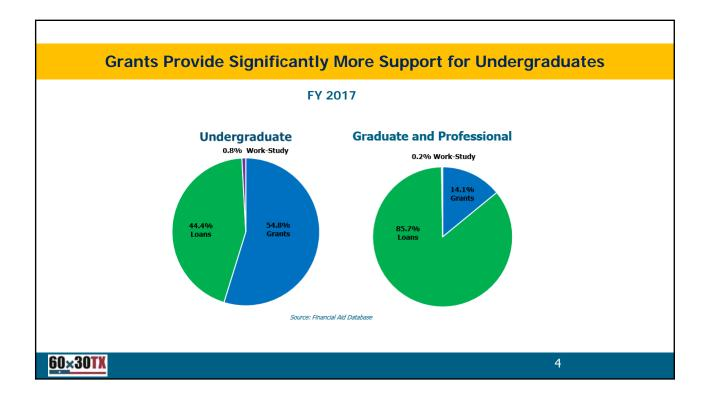
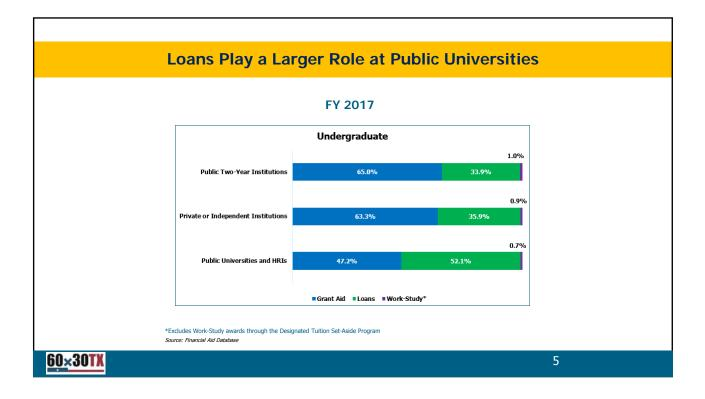
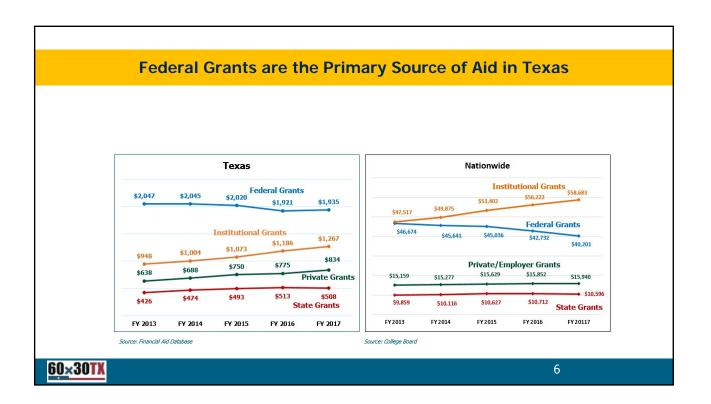


Average undergraduate tuition and required fees, FY 2016								
	Public Two-Year Universities	Public Four-Year Universities	Private Four-Year Institutions					
National Average	\$3,038	\$8,778	\$27,951					
Texas Average	\$2,017	\$8,091	\$28,880					
Texas Rank Among All States	3 <sup>rd</sup> least expensive state	21 <sup>st</sup> least expensive state	30 <sup>th</sup> least expensive state					









Program	Grants and Scholarships					Work- Study	Loans			
	TEXAS Grant	TEOG	TEG	TPEG	Designated Tuition Set- Asides	Top Ten %	TCWS	CAL	вот	TASSP
Sector	Public Universities & HRIs	Public Two- Year Institutions	Private Institutions	Public Universities & HRIs	Public Universities & HRIs	Public Universities	All Institutions	All Institutions	All Institutions	Public & Private Univ.
# Students	72,144	23,039	27,374	133,156	107,943	3,631	4,102	11,429	3,866	246
Avg. EFC	\$1,291	\$647	\$4,353	\$2,218	\$3,360	\$5,115	\$2,008	\$16,814	\$13,902	\$23,444
Avg. Income	\$31,465	\$23,422	\$47,240	\$32,166	\$38,904	\$55,715	\$32,601	\$92,300	\$89,658	\$113,100
				Percent	age of Funding	I				
\$0 EFC	48%	68%	40%	45%	40%	25%	52%	15%	12%	9%
At or Below Pell EFC	94%	98%	72%	82%	74%	65%	88%	29%	35%	23%

<u>60×30TX</u>

