BACHELOR DEGREE PROGRAMS

ACCESS & SUCCESS

South Texas College (STC) was selected as one of three community colleges in Texas by the 78th Legislature in 2003 to pilot offering a maximum of **five** applied baccalaureate degrees. During the 80th Legislature in 2007, the pilot status was removed, but maintained the maximum limit of five applied baccalaureate degrees.

The offering of baccalaureate degree programs at STC over the last 10 years has significantly impacted student access and success. Over **1,800 students** have earned bachelor degrees with a notable number of them choosing to pursue post baccalaureate degrees at the Master's level and beyond.

STC Offers the Following Bachelor Programs:

- Technology Management
- Computer & Information Technologies
- Medical & Health Services Management
- Organizational Leadership
- Bachelor of Science in Nursing*

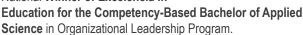
 *Submitted for review and pending approval from SACSCOC TE

*Submitted for review and pending approval from SACSCOC, THECB, and TBoN.



RECOGNITION

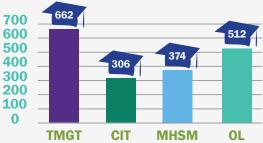
In 2017, South Texas College was the National **Winner of Excelencia in**





GRADUATES

Percentage of overall Bachelor's Degree graduates from 2007-2018

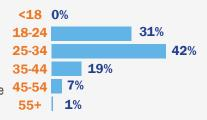


- Technology Management
- Medical & Health
 Services Management
- Computer & Information Technologies
- Organizational Leadership

AGE

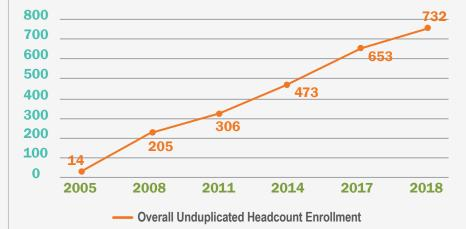
At right are student demographics based on data collected for Fall 2018 for students enrolled in upper-level courses in the baccalareate programs.

18-24
25-34
35-44
55-4



ENROLLMENT

Since its inception, STC Bachelor Programs has grown from 14 students in 2005 to an enrollment of 732 in Fall 2018.



ENROLLMENT STATUS

In Fall 2018, 61% of Bachelor Degree seeking students enrolled full-time.



TIME TO COMPLETION

Percentage of students who have completed upper level courses towards a Bachelor's degree in 2 to 3 years.



	2 rears	o rears
Technology Management	69.8%	90.6%
Computer & Information Technologies	57.8 %	83%
Medical & Health Services Management	81.8%	93.9%
Organizational Leadership	94.7%	95.5%

EMPLOYMENT RATES

According to the Texas Higher Education Data, placement rates in the 2016 baccalaureate programs demonstrate an employment rate of the following:

Technology Organizational Leadership

Computer & Information Technologies

Technologies

Medical & Health Services Management



Source: Texas Higher Education Coordinating Board Gainful Employment-Placement Rate

CONTACT INFORMATION

Dr. Emma Miller

Department Chair

Pecan G-236 956-872-2216

Dr. Ali Esmaeili

Dean for Math, Science & Bachelor Programs

Pecan Campus V-1.605B **956-872-7270**

Source for data compiled: South Texas College Research and Analytical Services