60x30TX Progress Report

60×30TX

Texas Higher Education
Coordinating Board

Julie Eklund, PhD Assistant Commissioner Strategic Planning and Funding July 25, 2019

<u>60×30TX</u>

The Four **60x30TX** Goals



THE OVERARCHING GOAL: 60x30

At least 60 percent of Texans ages 25-34 will have a certificate or degree.

Supports the economic future of the state



THE SECOND GOAL: COMPLETION

At least 550,000 students in 2030 will complete a certificate, associate, bachelor's, or master's from an institution of higher education in Texas.

Requires large increases among targeted groups



THE THIRD GOAL: MARKETABLE SKILLS

All graduates from Texas public institutions of higher education will have completed programs with identified marketable skills.

oxdots Emphasizes the value of higher education in the workforce

1



THE FOURTH GOAL: STUDENT DEBT

Undergraduate student loan debt will not exceed 60 percent of first-year wages for graduates of Texas public institutions.

Helps students graduate with manageable debt

<u>60×30TX</u>

2

The plan was designed with these characteristics in mind

- ➤ Concise and focused
- ➤ Two to five goals
- ➤ Measurable targets that support the goals
- ▶ Broad strategies
- ➤ Responsive to statewide needs
- ➤ Responsive to regional needs
- >Stimulates creativity and adaptability

The annual progress report is when we evaluate where we are and areas that may need additional attention

60×30TX

2

Key Takeaways

High notes

- The 60x30 educated population goal showed steady growth again this year, close to the rate of improvement needed each year to reach the 2030 goal.
- Institutions made notable progress in reducing excess semester credit hours, and the student debt goal was successfully maintained.

Areas for additional acceleration

• Completions increased but growth slowed this year for African American, Hispanic, male, and economically disadvantaged students.

2

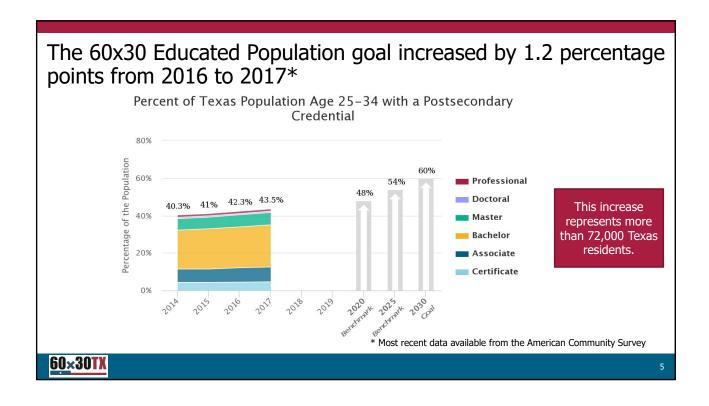
- The high school direct enrollment rate is lower now than when the plan began.
- Additional effort is needed to meet the 2020 marketable skills target.

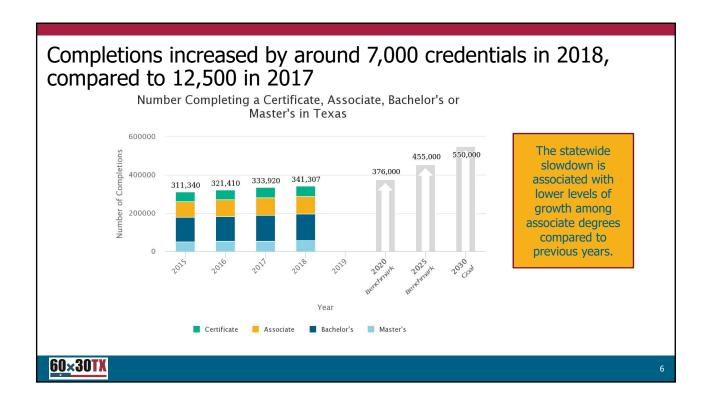
Next steps

A comprehensive 5-year strategic plan review will be conducted in 2020.

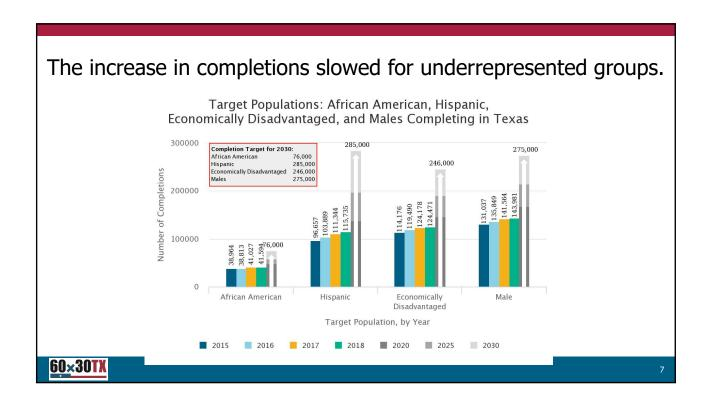
<u>60×30TX</u>

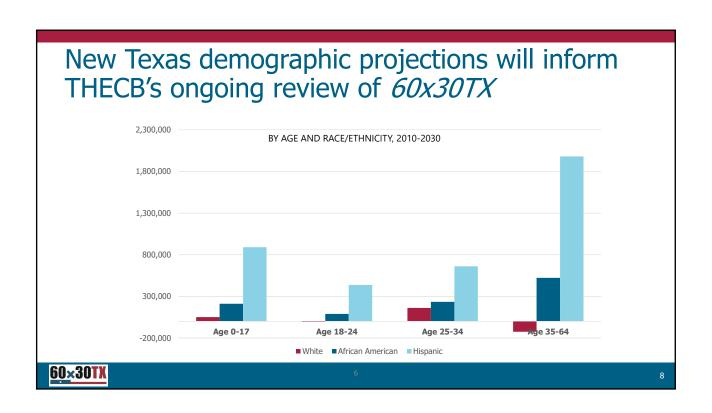
4



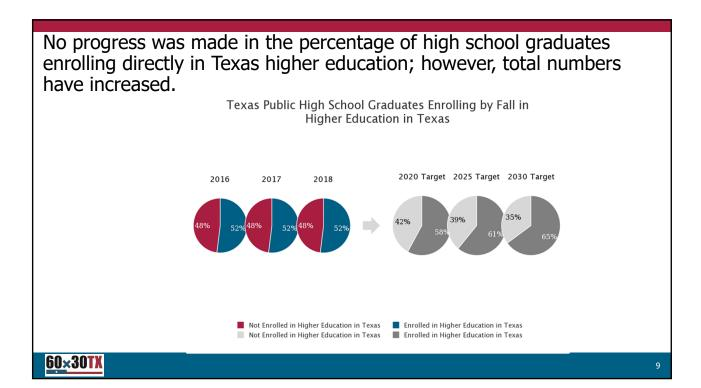


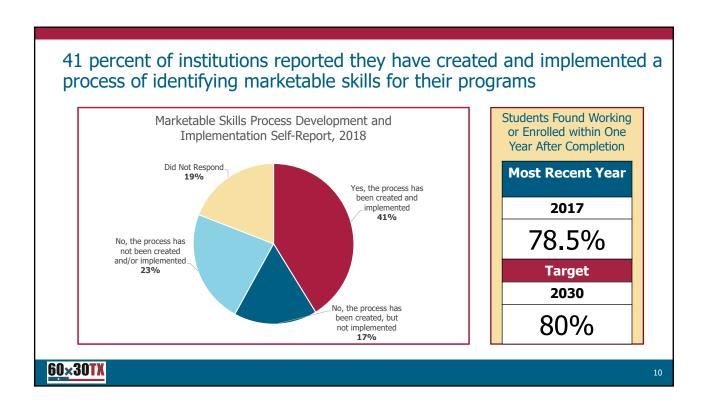
3 07/19





4





5

Student debt as a percentage of first-year wage remained close to the 60 percent goal

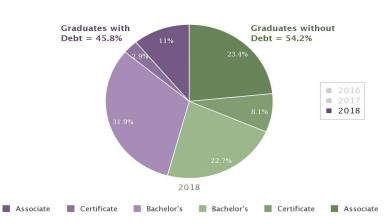
| Baseline Year | Recent Tr | Goal | | |
|------------------|-----------|------|------|--|
| 2013 | 2015 | 2016 | 2030 | |
| 60% | 59% | 59% | 60% | |

<u>60×30TX</u>

11

The share of graduates with debt declined for the third year in a row to 45.8 percent

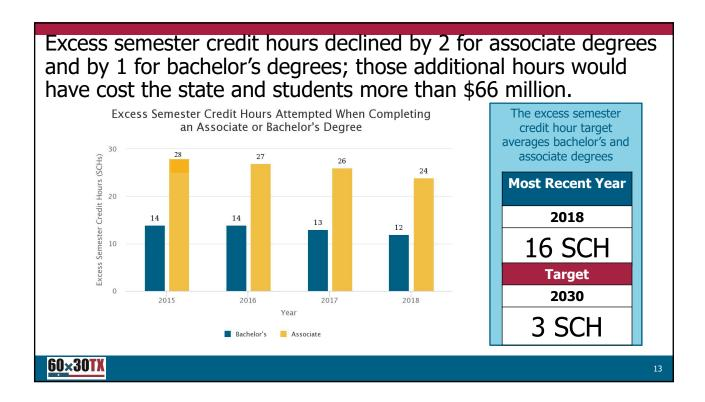
Share of Undergraduate Students Earning a Degree or Certificate with and without Student Debt



6

60×30TX

12



2018 was another strong year for the 60x30 educated population and student debt goals. Accelerated progress is needed for the completion and marketable skills goals.

| Goal | Target | 2016* | 2017* | 2018* | One-Year Change (pc = point change) | Annual % Increase Needed | 2020 Benchmark | 2030 Goal/ Target |
|----------------------|--|---------|---------|---------|--|--------------------------------|-------------------|-------------------------|
| 60x30 | 60x30 (Attainment) | 41.0% | 42.3% | 43.5% | 1.2 pc | 1.3 pc | 48% | 60% |
| Completion | Overall | 321,410 | 333,920 | 341,307 | 2.2% | 3.9% | 376,000 | 550,000 |
| | Hispanic | 103,889 | 111,344 | 115,735 | 3.9% | 7.5% | 138,000 | 285,000 |
| | African American | 38,813 | 41,027 | 41,594 | 1.4% | 4.5% | 48,000 | 76,000 |
| | Male | 135,849 | 141,564 | 143,981 | 1.7% | 5.2% | 168,000 | 275,000 |
| | Economically Disadvantaged | 119,490 | 124,178 | 124,424 | 0.2% | 5.3% | 146,000 | 246,000 |
| | TX High School Graduates Enrolling in TX Higher Education | 51.9% | 52.3% | 51.6% | -0.7 pc | 0.7 pc | 58% | 65% |
| Marketable Skills | Institutions Implemented a Process to Identify Marketable Skills | | | 41% | | | 100% | Updated continuously |
| | Working or Enrolled Within One Year | 78.8% | 78.8% | 78.5% | -0.3 pc | | 80% | 80% |
| Student Debt | Student Loan Debt to First Year Wage Percent | 60% | 59% | 59% | 0 pc | | 60% | 60% |
| | Excess SCH Attempted | 19 | 18 | 16 | -2 SCH | | 12 | 3 |
| | Percent of Undergraduates Completing with Debt | 48.2% | 47.2% | 45.8% | -1.4 pc | | 50% | 50% |

<u>60×30TX</u>

Texas Higher Education Coordinating Board

7

*or most recent data available in that year

14

THECB is involved in many activities to support achievement of the goals of 60x30TX. Four priority strategies are highlighted in this year's report

1. Improve academic preparation for students to enter and complete higher education

- · Co-requisite expansion
- Texas Regional Alignment Networks

2. Promote college enrollment and completion to students and parents prior to high school graduation

 Advise TX, Generation Texas (GenTX), Are You Ready? campaign, College for all Texans website changes





<u>60×30TX</u>

11

THECB is involved in many activities to support achievement of the goals of *60x30TX*. Four priority strategies are highlighted in this year's report

3. Support completion pipeline by providing access to multiple postsecondary options

- Development of fields of study (FOS) to improve transfer and applicability of course credit
- Passage of SB 25 in the 86th Legislature

4. Mobilize education and workforce stakeholders to achieve the goals of *60x30TX*

- Regional 60x30TX targets (K-12, higher education & workforce)
- Marketable skills supports (higher education & workforce)



<u>60×30TX</u>

16

8 07/19



Questions or comments?

60×30TX

Texas Higher Education Coordinating Board

9 07/19