## High School-to-Higher Education Direct Enrollment



Julie Eklund, PhD
Strategic Planning and Funding
October 24, 2019

<u>60×30TX</u>

Texas Higher Education Coordinating Board

1

### The Four 60x30TX Goals



### THE OVERARCHING GOAL: 60x30

At least 60 percent of Texans ages 25-34 will have a certificate or degree.

Supports the economic future of the state



#### THE SECOND GOAL: COMPLETION

At least \$50,000 students in 2030 will complete a certificate, associate, bachelor's, or master's from an institution of higher education in Texas.

Requires large increases among targeted groups



#### THE THIRD GOAL: MARKETABLE SKILLS

All graduates from Texas public institutions of higher education will have completed programs with identified marketable skills.

Emphasizes the value of higher education in the workforce



#### THE FOURTH GOAL: STUDENT DEBT

 $\label{thm:condition} Undergraduate student loan debt will not exceed 60\ percent of first-year wages for graduates of Texas public institutions.$ 

Helps students graduate with manageable debt

<u>60×30TX</u>

Texas Higher Education Coordinating Board

1

# The five target areas under the Completion Goal include high school to college enrollment

### These targets focus on increasing:

- Hispanic completion
- African American completion
- Male completion
- Economically disadvantaged completion
- High school to college enrollment



The 60x30TX completion goal includes a target of increasing the enrollment percentage of Texas public high school graduates into Texas colleges directly from high school.



Texas Higher Education Coordinating Board

2

### This presentation explores factors related to stagnation in the high school to higher education direct enrollment target

### Overview

- Background on high school to higher education target
- Explanatory factors
  - Shifting demographics
  - Applicants who don't enroll
  - Labor market
  - Other hypotheses
- Strategies for improvement

<u>60×</u>30TX

Texas Higher Education Coordinating Board

4

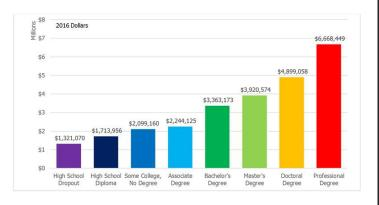
10/19

2

# Why is direct enrollment important?

- Students who enroll immediately have higher rates of:
  - · Ever attending college
  - College readiness
  - Certificate and degree completion
- Begin gaining wage/earnings benefits earlier
- Face fewer conflicts from work and family commitments than students who delay

 There are wage benefits for students who enter and complete college programs—certificates, associate, bachelor's degrees and higher



<u>60×30TX</u>

Texas Higher Education Coordinating Board

5

# Direct enrollment rates fell statewide and by more than 1 percentage point in seven regions; three regions were relatively flat

Region	2017	2018	Change
High Plains	50.30%	49.10%	-1.2%
Northwest	51.10%	49.40%	-1.7%
Metroplex	51.70%	51.70%	0.0%
Upper East	48.00%	47.70%	-0.3%
Southeast	49.40%	48.10%	-1.3%
Gulf Coast	53.40%	53.10%	-0.3%
Central Texas	51.60%	50.10%	-1.5%
South Texas	53.40%	52.00%	-1.4%
West Texas	49.50%	46.20%	-3.3%
Upper Rio Grande	56.40%	54.70%	-1.7%
Statewide	52.30%	51.60%	-0.7%

<u>60×30TX</u>

Texas Higher Education Coordinating Board

3

6

# The number of public high school graduates continues to grow faster than the number enrolling directly in college

Student population	2015	2016	2017	2018	2015 2018 Change
Public high school graduates directly enrolling in Texas higher education	156,777	159,453	165,751	170,015	13,238
Public high school graduates*	297,493	307,103	316,666	329,512	32,019
Percent of high school graduates enrolling in Texas higher education	52.7%	51.9%	52.3%	51.6%	-1.1 pct pt

Public high school graduates are increasing because of population growth and improvements in high school graduation rates from 86% to 90% in recent years.

<u>60×30TX</u>

\*High school graduates with a valid identifier to track across sectors

7

## Demographic shifts are contributing to changes in the direct enrollment rate

- Hispanic students currently make up 50 percent of all Texas public high school graduates.
- Hispanic, African American, and economically disadvantaged students have lower enrollment rates.
- The majority of Hispanic and African American students are economically disadvantaged.

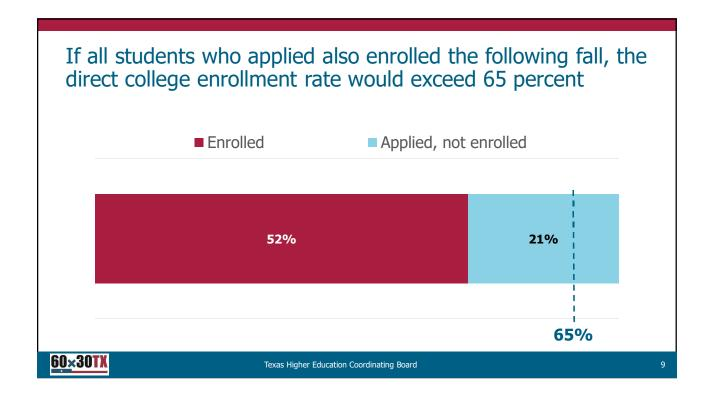
<u>60×30TX</u>

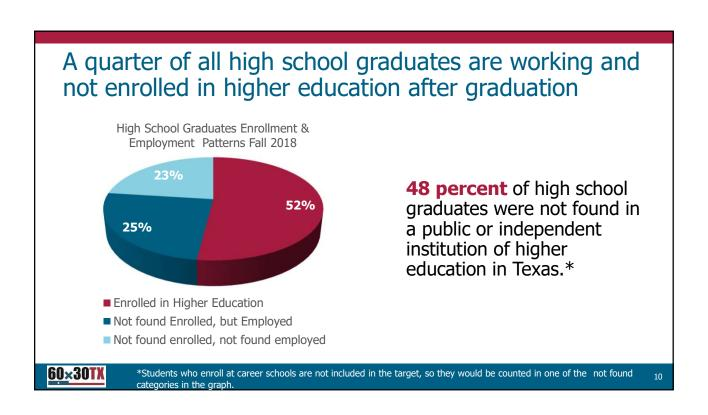
Texas Higher Education Coordinating Board

8

10/19

4





5

## High school graduates directly entering the workforce occupy predominantly low-wage jobs. Wages have increased very modestly

- Median wages have risen 3 percent since 2015
- The percent of high school grads employed has increased 1 percentage point
- The number employed has increased by 9,842

Texas Median Wages (Adjusted for Inflation) of High
School Graduates Employed but not Enrolled in Higher
Education the Following Fall

Year	Median Wage	% Employed	# Employed
2018	\$14,260	24.9%	78,904
2017	\$13,789	24.8%	76,271
2016	\$13,731	24.7%	73,432
2015	\$13,888	23.0%	69,062

<u>60×30TX</u>

Texas Higher Education Coordinating Board

1

### High wages are rare among new high school graduates

**19,037** graduates (24%) directly entering the workforce are found working in **restaurants and** 

restaurants and other eating places, with a median average wage of \$11,967.

2018 Median Wages by Highest Paying Industry: High School Graduates Not Found Enrolled in Higher Education the Following Fall					
Industry	Median Wage	90th Percentile	# Employed	% of all graduates	
Support Activities for Mining	\$35,260	\$61,351	820		
Electric Power Generation, Transmission and Distribution	\$34,554	\$54,941	52	0.1%	
Nonmetallic Mineral Mining and Quarrying	\$33,052	\$58,454	80		

<u>60×30TX</u>

Texas Higher Education Coordinating Board

6

12

### Other hypotheses provided limited explanations regarding high school to higher education direct enrollment

- Gap year
  - The number of Texas high school graduates delaying college has decreased since 2016
- Out-of-state enrollment
  - The percent of students enrolling out-of-state has remained stable at about 5 percent for several years
- Completing credentials in high school
  - Fewer than **1,200** students (<1%) in the state completed credentials in high school and did *not* subsequently enroll in college

<u>60×30TX</u>

Texas Higher Education Coordinating Board

13

# Analyses suggest interventions need to target growing demographic populations, summer melt, and the realities of the labor market

- Targeted support for populations that need it.
- Academic preparation, advising, and financial support.
- Ensuring students apply to college is not enough. Focus attention on summer melt.
- Engage regional 60x30TX advisory groups to concentrate on the high school to higher education target.
- Inform students about the reality of labor market opportunities.

60×30TX

Texas Higher Education Coordinating Board

14

# House Bill 3 will create opportunities for increasing direct enrollment in higher education

- Improving College, Career, and Military Readiness (CCMR) plans
- Increased funding for college prep exams
- College readiness incentives will reward districts for college ready students who enroll in college the following fall
- FAFSA as a graduation requirement for high schools

60×30TX

Texas Higher Education Coordinating Board

1



## Questions or comments?

<u>60×30TX</u>

Texas Higher Education Coordinating Board

8

16