Setting Regional Targets for Selected Statewide *60x30TX* Goals and Targets

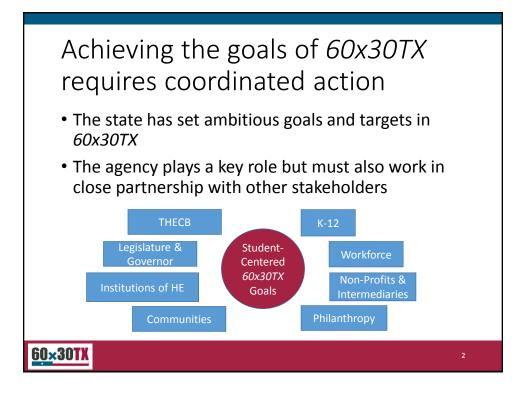
Jenna Cullinane Hege Deputy Assistant Commissioner, Strategic Planning

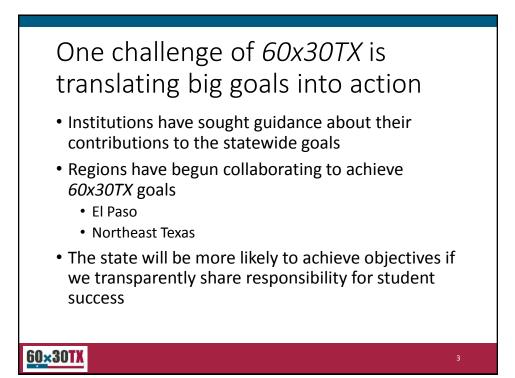


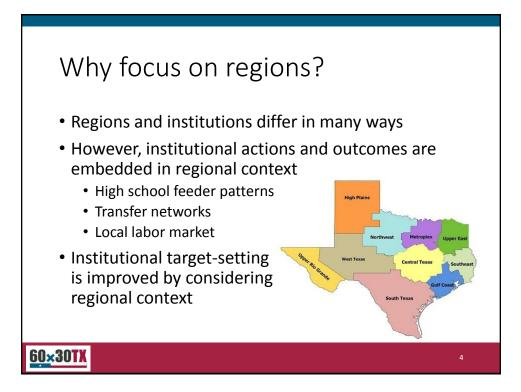
Texas Higher Education Coordinating Board

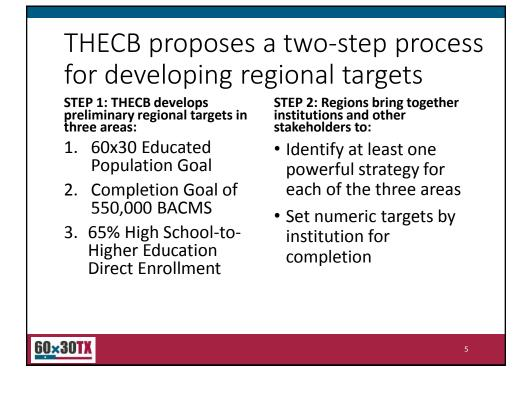
July 27, 2017

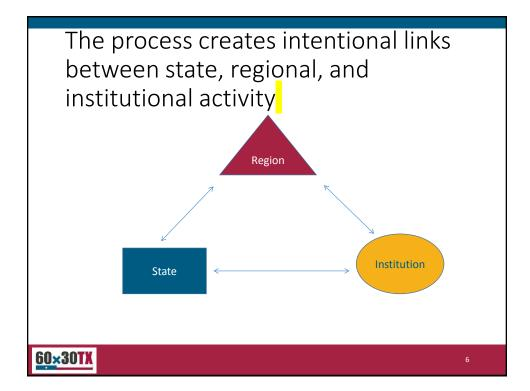


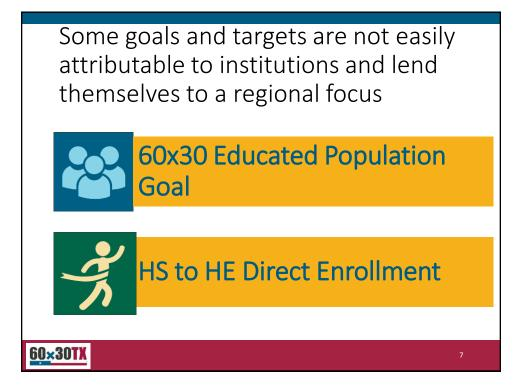














Regional target-setting balances state and institutional interests

- Fosters local ownership
- Enables local creativity
- Promotes collaboration
- Supports identification of the right mix of degree types for completion goal
- Reinforces existing regional activity
- Focuses on state goals

<u>60×30TX</u>





Dorcor	nt of Texans ages 2)F 24 with		ha an dagna	~
	iment)	25-54 WILII		le of degre	e
		2015	2020	2025	2030
Regior		(actual)	(projection)	(projection)	(projection)
	High Plains	38%	42%	49%	56%
	Northwest	36%	40%	49%	60%
	Metroplex	45%	54%	60%	65%
	Upper East Texas	34%	34%	40%	489
	Southeast Texas	33%	38%	44%	529
	Gulf Coast	42%	51%	58%	659
	Central Texas	48%	58%	64%	70%
	South Texas	33%	37%	41%	479
	West Texas	29%	40%	48%	55%
	Upper Rio Grande	38%	39%	43%	519
Statev	vide	41%	48%	54%	60%

			etion		
Number o master's d	of students completi degree	ng a certif	icate, assoc	iate, bachelo	or's, or
Region		2016 (actual)	2020 (projection)	2025 (projection)	2030 (projection)
H	igh Plains	15,891	18,803	22,756	27,51
N ^r	orthwest	5,220	6,499	7,865	9,50
M	letroplex	73,774	93,547	113,210	136,86
U	pper East Texas	12,593	14,207	17,194	20,78
S	outheast Texas	8,814	9,761	11,813	14,28
G	ulf Coast	56,762	80,862	97,859	118,30
Cr	entral Texas	54,410	68,270	82,620	99,88
S	outh Texas	49,621	63,641	77,018	93,11
W	lest Texas	4,745	6,890	8,304	9,96
U	pper Rio Grande	9,507	13,520	16,362	19,78
Statewide		321,410	376,000	455,000	550,00

<u>60×30TX</u>

Regional Target, THECB estimations

1

Dava	ntono of TV nublic	hiah cehoo	Lavaduata		
	entage of TX public aution of higher edu				in an
		2015	2020	2025	2030
Regio	on	(actual)	(projection)	(projection)	(projection)
	High Plains	51%	57%	60%	649
	Northwest	51%	57%	60%	649
	Metroplex	51%	57%	60%	649
	Upper East Texas	50%	56%	58%	629
	Southeast Texas	48%	54%	57%	619
	Gulf Coast	54%	60%	63%	689
	Central Texas	51%	57%	60%	649
	South Texas	51%	57%	60%	649
	West Texas	49%	55%	58%	629
	Upper Rio Grande	57%	64%	67%	719
State	wide	52%	58%	61%	659

Coordinating Board will work with regions and institutions to roll out targets in 2017

Activity	2017 Timeline
Agency staff conduct analysis to identify regional targets	July 15
Board approval of regional target- setting process	July 27
Release of regional targets, along with a roll-out plan for supporting data and collaboration materials	September 1
THECB virtual or in-person support for regions	October - December

